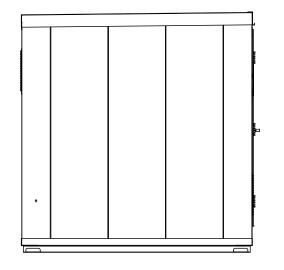


REAR ELEVATION



LEFT ELEVATION

MODEL: B2400 COLOR: BGRAY

FIRE RATING: 0 HRS.

| EXTERIOR DIMENSIONS (INCHES) | 100H x 168W x 96D | E E |
|------------------------------|-------------------|-----|
| INTERIOR AREA (SQ. FT.) | 101.08 | ž |
| SUMP CAPACITY (GALLONS) | 393 | Ľ |

QTY.

SHIPPING DIMENSIONS: 8'-4"H x 14'-4 7/8"W x 8'-3-3/4"D SHIPPING WEIGHT: 6,994 LBS

A&A/Securall has made every attempt to interpret the specifications of your Purchase Order, as reflected in this drawing. By signing the "Approval" box, you the customer are approving the production specifications and the otes shown below. The products will be built in accordance with this drawing and invoiced as such. Deviations will

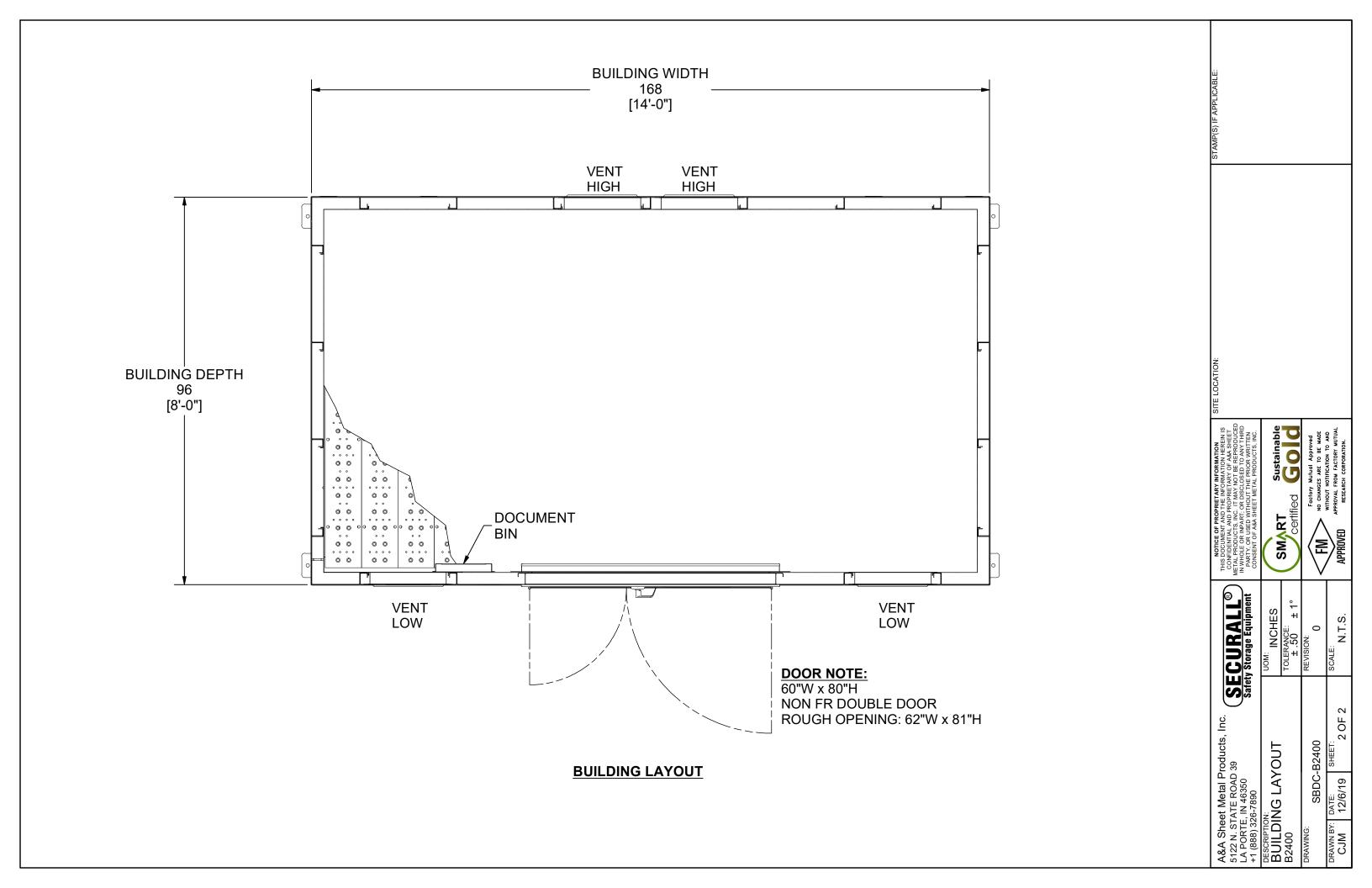
IMPORTANT NOTES:

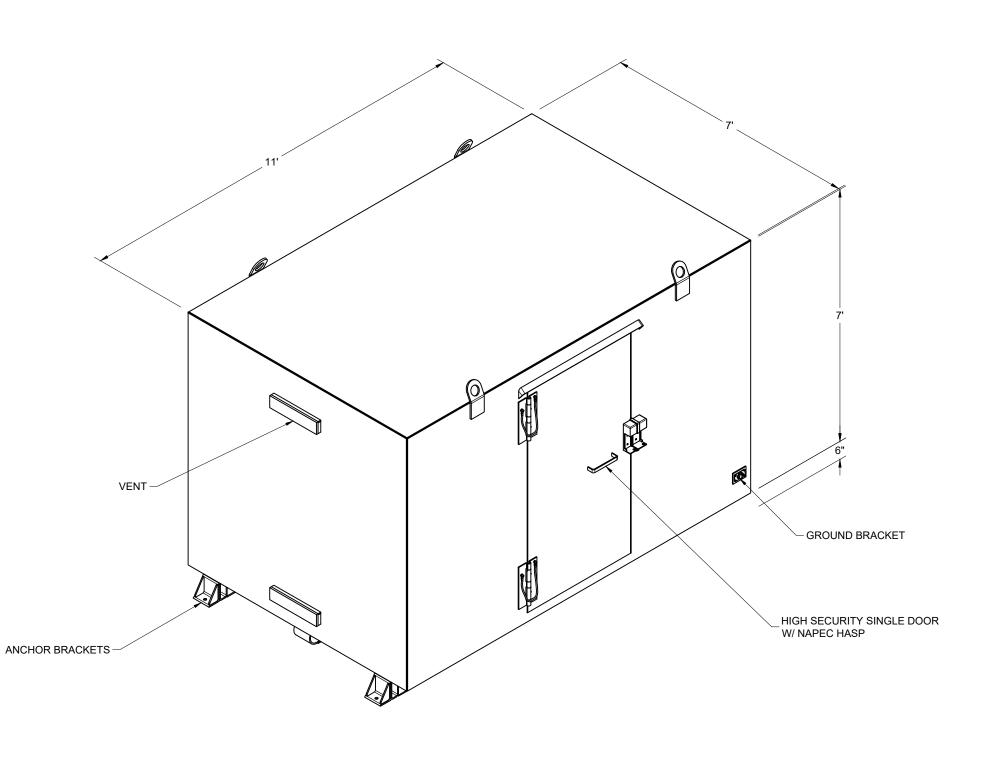
- 1. All standard electrical is 120/240 volts, if installed.
- Location and quantity of devices, fixtures and conduit may vary based on product manufacturer's installation instructions, customer's requirements, electrician's recommendations and authority having jurisdiction.
 - 3. Revisions to customer drawings may result in increased engineering fees. Please consult with your sales representative for details.
- 4. By signing this document you are accepting the possibility that State Design Certification may be required for your building and assume responsibility that you, the customer, will be invoiced accordingly if it is required.

| DEALER /CONTRACTOR APPROVAL | END USER APPROVAL | Meta |
|--------------------------------|----------------------|------|
| SIGNATURE | SIGNATURE | مور |
| PRINT NAME | PRINT NAME | σ. |
| DATE | DATE | Δ2. |

Secure Equipment

DESCRIPTION: CUSTOMER APPROVAL B2400 RAWN B





| LEGEND: | |
|---------|---------------------|
| (K) | KILL SWITCH |
| (D) | DURESS |
| + | ELECTRIC RECEPTACLE |
| DS | DOUBLE STACKED |
| SS | SINGLE STACKED |
| EMR | EMERGENCY LIGHT |
| P | TELEPHONE JACK |
| | LAN CONNECTION |
| SE | SEISMIC SENSOR |
| SM | SMOKE DETECTION |
| PIR | PIR |
| BT | BULLET TRAP |

UNLESS OTHERWISE NOTED, TOLERANCES ARE:
FRACTIONS: ±1/16 ANGLES: ±1°
MACHINED SURFACES: 125 MICRO-INCHES
THESE TOLERANCES DO NOT APPLY TO BASIC DIMS.
DRAWN TO SCALE UNLESS OTHERWISE NOTED
THIS DRAWING IS THE PROPERTY OF ARMAG
CORPORATION WHO CLAIMS PROPRIETARY RIGHTS
IN THE MATERIAL DISCLOSED. IT IS ISSUED IN
CONFIDENCE FOR ENGINEERING INFORMATION
ONLY AND MAY NOT BE COPIED OR USED FOR
MANUFACTURE OF ANYTHING SHOWN WITHOUT
SPECIFIC PERMISSION FROM ARMAG CORPORATION

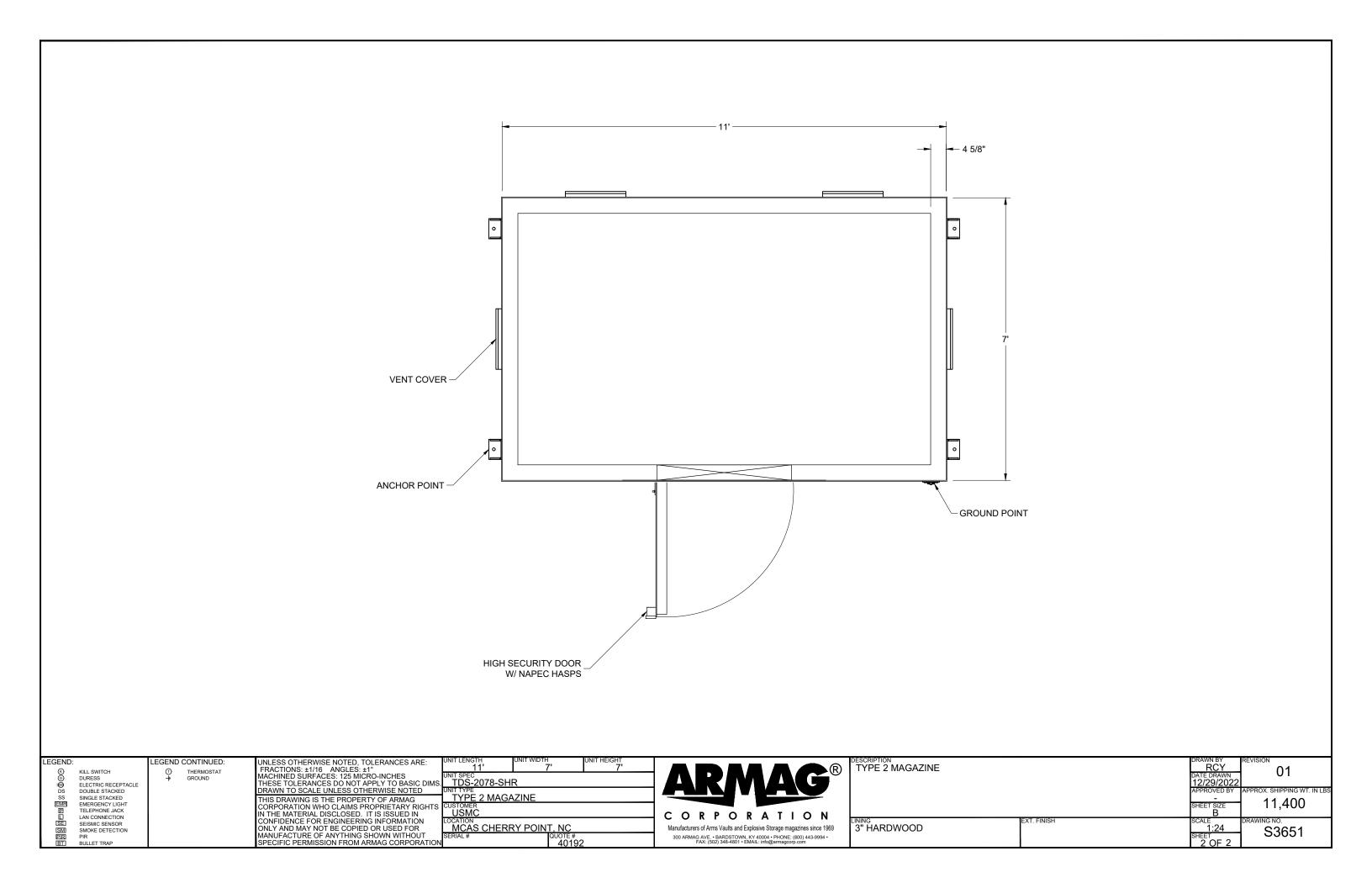
| | UNIT LENGTH 11' | UNIT WIDTH 7' | UNIT HEIGHT 7' |
|----|---------------------------|------------------|--------------------------|
| S. | UNIT SPEC TDS-2078-SHI | ′ ⊰ | , |
| | UNIT TYPE TYPE 2 MAGA | | |
| S | CUSTOMER USMC | | |
| | LOCATION MCAS CHERF | | |
| N | SERIAL# | QUOTE # 40192 | <u> </u> |

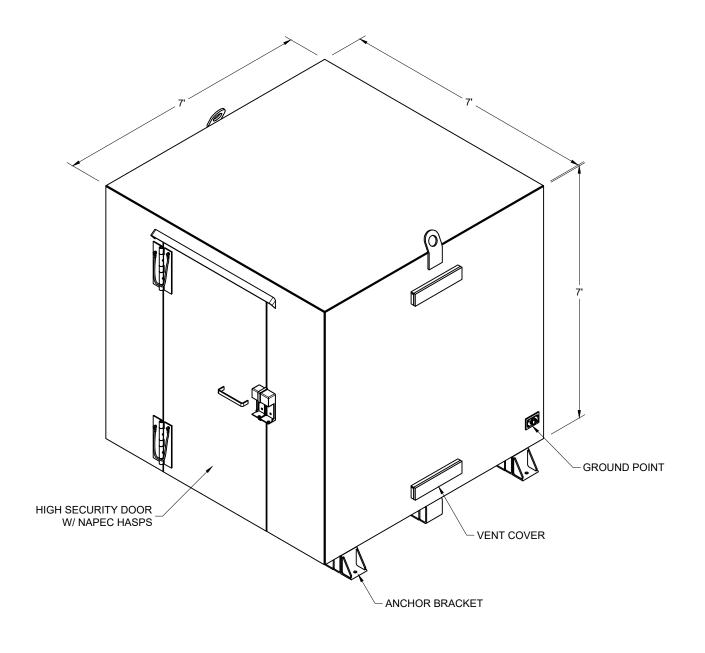
ARMAG®

CORPORATION

Manufacturers of Arms Vaults and Explosive Storage magazines since 1969
300 ARMAG AVE - BARDSTOWN, KY 40004 - PHONE: (800) 443-9994 FAX: (502) 348-4801 - EMAIL: info@armagcorp.com

| ESCRIPTION TYPE 2 MAGAZINE | | DRAWN BY RCY DATE DRAWN 12/29/2022 | REVISION 01 | |
|--------------------------------|-------------|------------------------------------|-----------------------------|--|
| | | APPROVED BY - SHEET SIZE B | APPROX. SHIPPING WT. IN LBS | |
| ^{NING} 3" HARDWOOD | EXT. FINISH | SCALE 1:32 SHEET 1 OF 2 | S3651 | |





| LEGEND: | | LEGEND (| CONTINUED: |
|-------------------------------|---|----------|----------------------|
| ©©Ф25 55 <u>E</u> B⊒ EB EB EB | KILL SWITCH DURESS ELECTRIC RECEPTACLE DOUBLE STACKED SINGLE STACKED EMERGENCY LIGHT TELEPHONE JACK LAN CONNECTION SEISMIC SENSOR SMOKE DETECTION PIR BILL IFT TRAP | ⊙ + | THERMOSTAT GROUND |

| UNLESS OTHERWISE NOTED, TOLERANCES ARE: FRACTIONS: ±1/16 ANGLES: ±1° MACHINED SURFACES: 125 MICRO-INCHES THESE TOLERANCES DO NOT APPLY TO BASIC DIM: DRAWN TO SCALE UNLESS OTHERWISE NOTED | 3. U |
|--|---------|
| THIS DRAWING IS THE PROPERTY OF ARMAG CORPORATION WHO CLAIMS PROPRIETARY RIGHTS IN THE MATERIAL DISCLOSED. IT IS ISSUED IN CONFIDENCE FOR ENGINEERING INFORMATION ONLY AND MAY NOT BE COPIED OR USED FOR MANUFACTURE OF ANYTHING SHOWN WITHOUT SPECIFIC PERMISSION FROM ARMAG CORPORATIO | L |

| | UNIT LENGTH UNIT WIDTH UNIT HEIGHT 7' 7' |
|----|--|
| S. | |
| | UNIT TYPE TYPE 2 MAGAZINE |
| S | CUSTOMER USMC |
| | MCAS CHERRY POINT, NC |
| N | SERIAL # QUOTE # 40102 |

| 4 | | 2 | V | Δ | C | R |
|---|---|---|---|---|---|---|
| _ | _ | | | | | |

300 ARMAG AVE • BARDSTOWN, KY 40004 • PHONE: (800) 443-9994 • FAX: (502) 348-4801 • EMAIL: info@armagcorp.com

| TYPE 2 MAGAZINE | | DATE DRAWN 12/29/2022 |
|----------------------|-------------|---|
| | | APPROVED BY APPROX. SHIPPING WT. IN LBS SHEET SIZE B 8,200 |
| ining 3" HARDWOOD | EXT. FINISH | SCALE DRAWING NO. 1:32 SHEET 1 OF 2 STATE OF 2 |

